

THE NATIONAL TREASURY MONTHLY DEBT BULLETIN APRIL 2022

I.I Introduction

The total nominal public and publicly guaranteed debt stock as at end April 2022 was Kshs. 8,470.38 billion (68.4 per cent of GDP¹). Domestic debt stock was Kshs. 4,226.84 billion (34.1per cent of GDP) equivalent to USD² 36.65 billion while the external debt stock was Kshs. 4, 243.53 billion (34.2 per cent of GDP) equivalent to USD 36.65 billion. Domestic and external debt stock accounted for 49.9 and 50.1 per cent of total debt stock respectively.

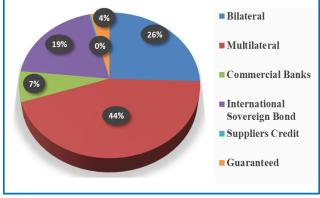
I.2 Movement in Exchange Rates

Kenya's public and publicly guaranteed debt is denominated in five major currencies namely the USD, Euro, Yen, Yuan and Sterling Pound. During the month, the Kenya shilling depreciated marginally against the US dollar by 0.7 per cent. However, against the Yen, Euro, Yuan, and Sterling Pound the Shilling appreciated marginally by 5.5 per cent, 3.9 per cent, 3.2 per cent and 3.3 per cent respectively. The base³ exchange rate for the afore-mentioned currencies notably the USD, Euro, Yen, Yuan and Sterling Pound was Kshs. II4.95, Kshs. I27.80, Kshs. 94.33, Kshs. I8.10 and Kshs. I51.13 respectively.

I.3 Size of Public and Publicly Guaranteed External Debt

Overall, the National Government external debt stock increased by Kshs. 33.97 billion from Kshs. 4, 209.56 billion in March 2022. This was attributed to disbursements and foreign exchange rates movement. Debt owed to bilateral creditors decreased by Kshs. II.70 billion from Kshs. I,097.98 billion while multilateral debt increased by Kshs. 60.42 billion from Kshs. I,817.37 billion. Commercial debt decreased by Kshs. II.24 billion from Kshs. I,I34.30 billion during the same period. Publicly guaranteed external debt marginally decreased from Kshs. I59.90 billion in March 2022 to Kshs. I56.39 billion in April 2022.

Chart I: External Debt Composition by Creditor Category as at end of April 2022 (Percentage of Total External Debt)



Source: National Treasury

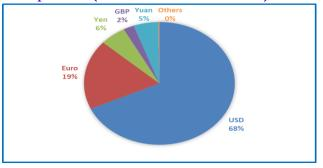
I.4 Currency composition of external debt

The proportion of external debt denominated in USD, Euro, Yen, Yuan and Sterling Pound was 67 per cent, 18.9 per cent, and 5.8 per cent, 5.6 per cent and 2.4 per cent respectively. Other currencies accounted for 0.2 per cent of total external debt (Chart 2). A currency diversification is ongoing in order to mitigate against exchange rate risk on external debt.

¹ Kshs. 12,393.06 billion

² Kshs to USD 115.77





Source: National Treasury

I.5 Actual Cumulative External Debt Service

The actual cumulative external debt service as at end April 2022 was Kshs. 255.41 billion. External debt service during the month of April 2022 was Kshs. 17.83 billion comprising principal and interest payments of Kshs. 14.22 billion and Kshs. 3.61 billion respectively. Cumulatively, debt service to bilateral creditors accounted for 36.5 per cent of the total debt service while commercial and multilateral creditors accounted for 47.0 per cent and 16.3 per cent respectively.

I.6 Domestic Borrowing

During the month of April 2022, Government securities amounting to Kshs. I36.00 billion were advertised. Bids worth Kshs. I23.61 billion were received comprising of Kshs. 57.01 billion and Kshs. 66.60 billion Treasury bills and bonds respectively. Bids worth Kshs. II7.61 billion were successful; out of which Kshs. 56.83 billion and Kshs. 60.79 billion were Treasury bills and bonds respectively. The monthly redemptions amounted to Kshs. 71.10 billion from Treasury bills (Chart 3). In aggregate, the exchequer had a surplus of Kshs. 46.51 billion during the month.

Chart 3: Government Securities Performance from April 2021 to April 2022 in Kshs. Billions

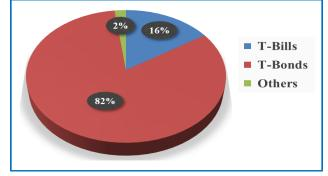


Source: National Treasury

1.7 Domestic Debt by Instruments

The distribution of domestic debt by instrument type shows that the ratio of bonds to bills was 82:16 while the Government overdraft at the Central Bank of Kenya, Tax Reserve Certificates and bank advances accounted for 2.0 per cent of domestic debt as at end of April 2022 (Chart 4).

Chart 4: Stock of Domestic debt instruments as at end April 2022 (Percentage of Total Domestic Debt)





1.8 Net Domestic Financing

The net domestic financing as at end April 2022 was Kshs. 607.29 billion against an annual target of Kshs. 661.29 billion for FY 2021/22.

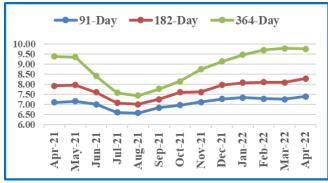
1.9 Cumulative Domestic Interest Payments

The actual cumulative domestic debt interest payment as at end of April 2022 stood at Kshs. 37I.29 billion. For the month of April 2022, interest payments for Treasury bonds and bills amounted to Kshs. 34.52 billion and Kshs. 4.49 billion respectively. The interest payment on overdraft was Kshs. 0.05 billion.

I.10 Average Interest rates for Treasury Bills

On average, there was a marginal change in interest rate for Treasury bills during the month. The 91-day, 182-day and 364-day Treasury bills increased to 7.39 per cent, 8.27 per cent and 9.75 per cent from 7.25 per cent, 8.08 per cent and 9.77 per cent in March 2022 respectively as shown in Chart 5.

Chart 5: Average Interest rates for Treasury Bills from April 2021 to April 2022



Source: National Treasury

The average interest rates for the 9I-day and I82-day increased by I4 and I9 basis points while 364-day Tbills decreased by 2 basis points respectively.

I.II Average Time to Maturity for Treasury Bonds

The Average Time to Maturity (ATM) for Treasury Bonds during the month of April 2022 was 8.89 years.

ANNEX I: STOCK OF PUBLIC AND PUBLICLY GUARANTEED EXTERNAL DEBT BY SOURCE AS AT END APRIL 2022 IN KSHS MILLIONS

CREDITOR	Stock at the End	Stock at the End	CHANGE
BILATERAL	March 2022	April 202 I	
BELGIUM	13,447.43	12,825.85	(621.58)
AUSTRIA	1,376.22	1,321.33	(54.89)
DENMARK	473.32	448.24	(25.08)
FINLAND	911.99	875.62	(36.37)
FRANCE	92,020.06	90,099.64	(1,920.42)
GERMANY	35,934.09	34,694.12	(1,239.97)
ITALY	39,968.45	38,374.35	(1,594.09)
JAPAN	89,739.10	84,547.27	(5,191.83)
NETHERLANDS			
USA	1,251.88	1,259.74	7.86
SPAIN	14,416.86	13,929.73	(487.13)
Other PARIS CLUB	3,037.58	2,717.02	(320.56)
Other NON -PARIS CLUB	19,684.96	19,571.15	(113.82)
CHINA	785,722.12	785,624.98	(97.14)
Sub Total	1,097,984.08	1,086,289.05	(11,695.02)
MULTILATERAL			
ADB/ADF	381,320.38	379,026.41	(2,293.97)
EEC/EIB	21,718.64	20,577.63	(1,141.01)
IDA	1,137,534.70	1,178,022.12	40,487.41
IFAD	23,424.12	23,772.09	347.97
IMF	209,716.81	205,972.47	(3,744.34)
Others	43,659.93	70,420.39	26,760.46
Sub Total	1,817,374.59	1,877,791.11	60,416.52
COMMERCIAL			
Commercial Bank	305,094.91	289,060.52	(16,034.39)
International Sovereign Bond	816,863.52	821,991.85	5,128.33
Suppliers Credit	12,343.56	12,009.45	(334.11)
Sub Total	1,134,301.99	1,123,061.82	(11,240.17)
Total Central Government	4,049,660.66	4,087,141.99	37,481.33
GUARANTEED			
JAPAN	69,172.81	65,301.00	(3,871.81)
GERMANY	4,438.35	4,261.33	(177.02)
Kenya Airways (Commercial Debt)	86,288.40	86,830.13	541.73
Sub Total	159,899.56	156,392.46	(3,507.II)
CENTRAL GOVERNMENT+ GUARANTEED TOTAL DEBT	4,209,560.22	4,243,534.45	33,974.22

Source: National Treasury

Information in this publication may be reproduced without restriction provided that due acknowledgement of the source is made